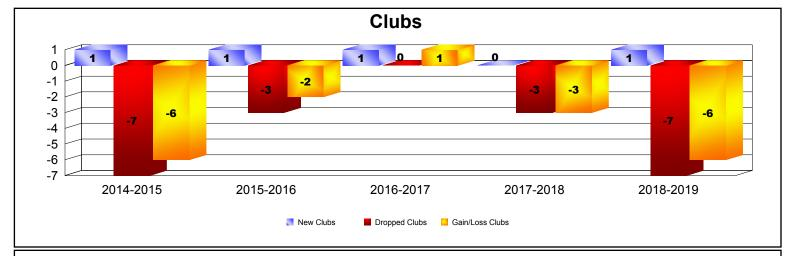
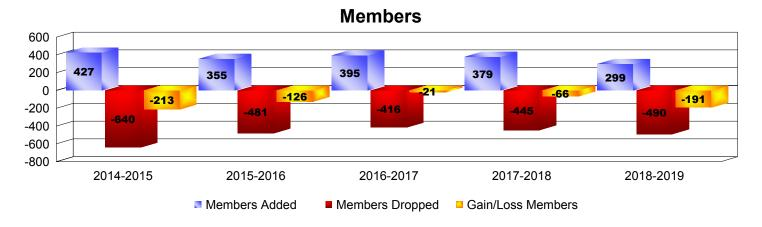
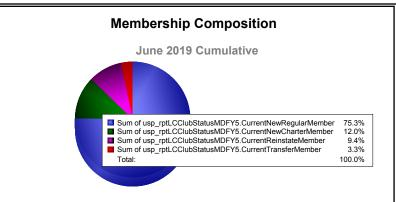
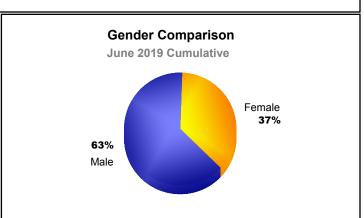
Multiple District 6 As of June 2019 Cumulative

Year	New Clubs	Dropped Clubs	Gain/ Loss Clubs	New Members	Charter Members	Reinstate Members	Transfer Members	Total Member Added	Total Members Dropped	Gain/ Loss Members
2014-2015	1	-7	-6	331	25	16	55	427	-640	-213
2015-2016	1	-3	-2	281	23	19	32	355	-481	-126
2016-2017	1	0	1	331	22	20	22	395	-416	-21
2017-2018	0	-3	-3	333	0	22	24	379	-445	-66
2018-2019	1	-7	-6	225	36	28	10	299	-490	-191
Average	1	-4	-3	300	21	21	29	371	-494	-123









MBR0065 Page 1 of 1 10/3/2019 3:02:52PM